CalSAWS | WCDS SUBCOMMITTEE MEETING AGENDA PACKAGE

Friday, November 13, 2019 3:00 P.M. - 5:00 P.M.

Library Galleria East Room 828 | Street Sacramento, California 95814



Agenda

- Call Meeting to Order
- Public Opportunity to speak on items NOT on the Agenda. Public comments are limited to no more than three minutes per speaker, except that a speaker using a translator shall be allowed up to six minutes.

Note: The public may also speak on any Item ON the Agenda by waiting until that item is read, then requesting recognition from the Chair to speak.

Roll Call and Confirmation of Quorum

See supplemental document for full agenda.

Action Items

4. Approval of the Minutes of the:

a. August 9, 2019 WCDS Subcommittee

*See handout for draft meeting minutes.

Discussion Items

5. Contract Reassignments Status

 a. Final signed documents for CSAC, DXC Technology, Infosys

6. WCDS Subcommittee Future Meetings

WCDS Subcommittee Future Meetings

Month	CWDA	WCDS Subcommittee	CalSAWS JPA Board
November 2019	November 15, 2019	November 13, 2019	November 15, 2019
		Library Galleria	Library Galleria
December 2019	No Meeting	No Meeting	December 13, 2019
			Conference Call
January 2020	January 10, 2020	January 10, 2020	January 24, 2020
		Library Galleria	General Membership Webinar
February 2020	February 14, 2020	February 12, 2020	February 14, 2020
		Save the Date	Library Galleria
March 2020	March 13, 2020	March 13, 2020	March 27, 2020
		Library Galleria	Southern Ca
April 2020	April 10, 2020	TBD	April 10, 2020
			Library Galleria
May 2020	May 8, 2020	May 8, 2020	May 29, 2020
		Library Galleria	Conference Call
June 2020	June 12, 2020	June 12, 2020	June 24-26 2020
		Library Galleria	CalSAWS Conference
			Location TBD
July 2020	No Meeting	No Meeting	
August 2020	August 14, 2020	August 14, 2020	
		Library Galleria	
September 2020	September 11, 2020	September 11, 2020	
		Library Galleria	
November 2020	November 13, 2020	November 13, 2020	
		Library Galleria	

7. Draft WCDS Subcommittee Charter

a. Review and discuss next steps

Draft WCDS Subcommittee Charter

- a. Review and discuss
- b. Next Steps Provide comments to Stacey Drohan @ <u>Stacey.Drohan@CalWIN.org</u> by December 13, 2019. Approve Charter at January 10, 2020 Subcommittee meeting

See handout for Charter.

a. County support staff for DD&I

Overview

CalSAWS DD&I and Premise for 58
Counties

(OCAT & Undocumented 19-25)

CalWIN M&O and Premise for 18

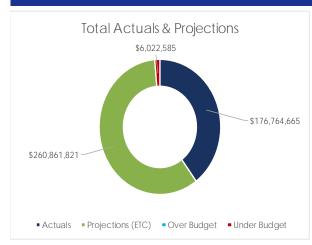
Counties

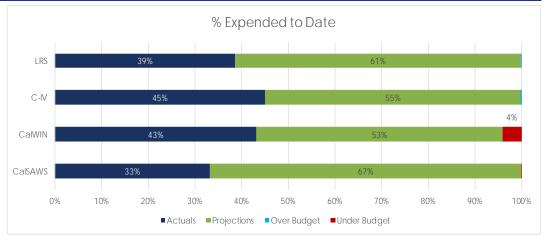
C-IV M&O and Premise for 39 Counties

LRS M&O and Premise for 1 County

- Actuals to DateBased on Vendor Invoices & County Claims
- Projections (Estimates to Complete)
 Estimated Costs for Future Months
- 3 Estimate at Completion (EAC)
 Actual Costs Plus Estimated
- Total Allocation/Budget
 Amount Allocated by Line Item for the Approved
 Budget
- Balance
 Difference Between EAC and Budget
 Positive balance is under budget
 Negative balance is over budget
- % Expended to Date (Actuals)
 Percent of Actuals to Date Divided by the Budget
- % EAC to Budget
 Percent of EAC Divided by the Budget

CalSAWS | SFY 2019/20 FINANCIAL DASHBOARD - November 6, 2019





Category	Actuals to Date ¹	Projections (ETC)	EAC	Total Allocation (Budget)	Balance + Under / (-Over)	% Expended to Date	% EAC to Budget	Notes
Calsaws	\$43,259,726	\$86,879,044	\$130,138,770	\$130,221,941	\$83,171	33.2%	99.9%	
DD&I App. Dev.	\$7,745,327	\$12,111,759	\$19,857,086	\$19,857,086	\$0	39.0%	100.0%	Includes only the allocated portion of funding
DD&I Non-App. Dev.	\$28,529,746	\$45,352,460	\$73,882,206	\$73,882,206	\$0	38.6%	100.0%	Includes only the allocated portion of funding
DD&I Training	\$2,985,839	\$600,052	\$3,585,891	\$3,585,891	\$0	83.3%	100.0%	Includes only the allocated portion of funding
DD&I GA/GR	\$0	\$0	\$0	\$0	\$0	0.0%	0.0%	
DD&I Procurement	\$417,791	\$252,045	\$669,836	\$669,836	\$0	62.4%	100.0%	Includes only the allocated portion of funding
CalSAWS M&O	\$240,356	\$1,959,661	\$2,200,017	\$2,200,050	\$33	10.9%	100.0%	
CalSAWS Premise	\$3,340,668	\$26,603,067	\$29,943,735	\$30,026,872	\$83,137	11.1%	99.7%	OCAT
CalWIN M&O	\$52,780,483	\$64,380,920	\$117,161,402	\$122,172,430	\$5,011,028	43.2%	95.9%	
CalWIN M&O	\$45,515,411	\$49,423,470	\$94,938,881	\$94,938,881	\$0	47.9%	100.0%	
CalHEERS Interface	\$3,370,578	\$4,455,557	\$7,826,135	\$13,326,096	\$5,499,961	25.3%	58.7%	Qualified system changes are limited
CalHEERS CSCN	\$751,968	\$1,010,771	\$1,762,739	\$1,856,497	\$93,758	40.5%	94.9%	Potential savings QA
CalWIN Premise	\$3,142,526	\$9,491,122	\$12,633,648	\$12,050,956	(\$582,692)	26.1%	104.8%	Pending funding approval in the January Budget (multiple premise)
C-IV M&O	\$49,946,105	\$60,737,809	\$110,683,914	\$110,461,162	(\$222,752)	45.2%	100.2%	
C-IV M&O	\$43,497,492	\$43,268,730	\$86,766,222	\$87,351,573	\$585,351	49.8%	99.3%	QA, OTECH less than planned
CalHEERS Interface	\$2,977,876	\$8,112,878	\$11,090,754	\$11,090,754	\$0	26.9%	100.0%	
Covered CA CSC	\$1,460,056	\$2,395,580	\$3,855,636	\$3,855,636	\$0	37.9%	100.0%	
C-IV Premise	\$2,010,681	\$6,960,621	\$8,971,302	\$8,163,199	(\$808,103)	24.6%	109.9%	Pending funding approval in the January Budget (multiple premise)
LRS M&O	\$30,778,351	\$48,864,048	\$79,642,399	\$79,543,538	\$1,151,139	38.7%	100.1%	
LRS M&O	\$27,602,651	\$38,356,381	\$65,959,032	\$66,486,420	\$527,388	41.5%	99.2%	Consortium Staff unallocated
CalHEERS Interface	\$998,412	\$4,299,960	\$5,298,372	\$5,298,372	\$0	18.8%	100.0%	
LRS Premise	\$2,177,288	\$6,207,707	\$8,384,995	\$7,758,746	(\$626,249)	28.1%	108.1%	Pending funding approval in the January Budget (multiple premise)
Cloud Enablement	\$151,507	\$215,633	\$367,140	\$1,617,140	\$1,250,000	9.4%	22.7%	Proof of Concept ended in SFY 18/19, includes final invoice payments
Total	\$176,764,665	\$260,861,821	\$437,626,486	\$442,399,071	\$6,022,585	40.0%	98.9%	

Consortium Personnel

Cal**saws** | Sfy 2019/20 Consortium Personnel Budget

CATEGORY	Actuals to Date	Projections (ETC)	EAC	Total Allocation (Budget)	BALANCE +Under / (-Over)	% Expended to Date	% EAC to Budget	Notes
CalSAWS DD&I	\$2,249,452	\$8,484,018	\$10,733,470	\$10,733,470	\$0	21.0%	100.0%	
Consortium Personnel - County ¹	\$275,801	\$3,004,140	\$3,279,941	\$3,279,941	\$0	8.4%	100.0%	Includes only the allocated portion of funding
Consortium Personnel - Contractor ²	\$1,973,651	\$5,479,878	\$7,453,529	\$7,453,529	\$0	26.5%	100.0%	Includes only the allocated portion of funding
CalWIN M&O	\$1,668,150	\$2,841,665	\$4,509,815	\$4,509,815	\$0	37.0%	100.0%	
Consortium Personnel - County ¹	\$1,356,236	\$2,788,751	\$4,144,987	\$4,144,987	\$0	32.7%	100.0%	
Consortium Personnel - Contractor ²	\$311,914	\$52,914	\$364,828	\$364,828	\$0	85.5%	100.0%	
C-IV M&O	\$2,386,915	\$1,841,585	\$4,228,500	\$4,228,500	\$0	56.4%	100.0%	
Consortium Personnel - County	\$1,194,193	\$1,307,038	\$2,501,231	\$2,501,231	\$0	47.7%	100.0%	
Consortium Personnel - Contractor ²	\$1,192,722	\$534,547	\$1,727,269	\$1,727,269	\$0	69.1%	100.0%	
LRS M&O	\$6,255,763	\$6,590,105	\$12,845,868	\$13,373,256	\$527,388	46.8%	96.1%	
Consortium Personnel - County	\$6,255,763	\$6,590,105	\$12,845,868	\$13,373,256	\$527,388	46.8%	96.1%	
Consortium Personnel - Contractor ²	\$0	\$0	\$0	\$0	\$0	0.0%	0.0%	
Premise	\$133,085	\$704,392	\$837,477	\$892,611	\$55,134	14.9%	93.8%	
Consortium Personnel - County	\$93,099	\$635,634	\$728,733	\$783,867	\$55,134	11.9%	93.0%	SB 1341
Consortium Personnel - Contractor ²	\$39,986	\$68,758	\$108,744	\$108,744	\$0	36.8%	100.0%	
Total	\$12,693,365	\$20,461,765	\$33,155,130	\$33,737,652	\$582,522	37.6%	98.3%	

¹Includes only Consortium Staff, does not include County Support Staff

²Contractor Staff includes RGS, CSAC, and First Data Staff Augmentation (FTE counts to be added)

Change Budget

Cal**SAWS** | SFY 2019/20 CHANGE BUDGET (APPLICATION MAINTENANCE / M&E HOURS)

Change Budget Category	Actuals to Date	Projections (ETC)	EAC	Total Allocation (Budget)	BALANCE +Under / (-Over)	% Expended to Date	% EAC to Budget	Notes
CalsAWs	\$2,408,144	\$3,786,480	\$6,194,624	\$6,194,624	\$0	38.9%	100.0%	
CalSAWS Premise	\$2,408,144	\$3,786,480	\$6,194,624	\$6,194,624	\$0	38.9%	100.0%	
CalWIN M&O	\$9,979,560	\$18,007,413	\$27,986,973	\$33,697,446	\$5,710,473	29.6%	83.1%	
CalWIN M&O	\$5,935,543	\$7,740,873	\$13,676,416	\$13,676,416	\$0	43.4%	100.0%	
CalHEERS Interface Change Budget	\$983,557	\$1,800,000	\$2,783,557	\$8,283,518	\$5,499,961	11.9%	33.6%	Qualified system changes are limited
CalHEERS CSCN Change Budget	\$31,251	\$124,999	\$156,250	\$250,008	\$93,758	12.5%	62.5%	
CalWIN Premise	\$3,029,209	\$8,341,541	\$11,370,750	\$11,487,504	\$116,754	26.4%	99.0%	Pending funding approval in the January Budget (multiple premise)
C-IV M&O	\$13,944,219	\$19,762,638	\$33,706,857	\$33,216,845	(\$490,012)	42.0%	101.5%	
C-IV M&O	\$11,167,865	\$8,170,937	\$19,338,802	\$19,338,802	\$0	57.7%	100.0%	
CalHEERS Interface Change Budget	\$683,369	\$4,685,386	\$5,368,755	\$5,368,755	\$0	12.7%	100.0%	
Covered CA CSC Change Budget	\$186,878	\$506,626	\$693,504	\$693,504	\$0	26.9%	100.0%	
C-IV Premise	\$1,906,107	\$6,399,689	\$8,305,796	\$7,815,784	(\$490,012)	24.4%	106.3%	Pending funding approval in the January Budget (multiple premise)
LRS M&O	\$7,492,676	\$14,883,016	\$22,375,692	\$22,411,115	\$35,423	33.4%	99.8%	
LRS M&E	\$5,116,634	\$5,995,366	\$11,112,000	\$11,112,000	\$0	46.0%	100.0%	
CalHEERS Interface Change Budget	\$267,612	\$3,276,840	\$3,544,452	\$3,544,452	\$0	7.6%	100.0%	
LRS Premise	\$2,108,430	\$5,610,810	\$7,719,240	\$7,754,663	\$35,423	27.2%	99.5%	Pending funding approval in the January Budget (multiple premise)
TOTAL	\$33,824,599	\$56,439,547	\$90,264,146	\$95,520,030	\$5,255,884	35.4%	94.5%	

Note: Includes 8,000 hours/month for M&O per system, plus premise hours.

Contract Obligations

Cal**SAWS** | SFY 2019/20 CONTRACT OBLIGATIONS

Warranty &	Warranty & Liquidated Damages Detail - SFY 2019/20											
Category	Contract	Service Month	Amount	Invoice Month	Invoice #							
Application Maintenance Warranty	C-IV	June-19	\$2,408	September-19	23423							
Application Maintenance Warranty	C-IV	August-19	\$5,332	November-19	1100611182							
Application Maintenance Liquidated Damage	LRS	July-19	\$2,000	October-19	1100602763							
(Daily Prime Business Hours ED/BC Reponse Time)			. ,									
Technical Infrastructure Warranty	C-IV	August-19	\$137	November-19	1100611187							
CalWIN UAT Delivery	CalWIN	March-19	\$5,000	October-19	60015449							
Cov CA System Availability Contact CalWIN	CalWIN	June-19	\$7,000	October-19	60015449							
Total			\$21,877									

Hours & Credits										
Category	Actuals	Projections (ETC)	EAC	Allowance	BALANCE +Under / (-Over)					
CalWIN Modernization ("Modification") Hours	\$487,096	\$2,546,098	\$3,033,194	\$6,994,227	\$3,961,033					
CalWIN Business Intelligence (BI)	\$2,310,744	\$1,660,471	\$3,971,215	\$3,971,215	\$0					
CalWIN IDMS	\$0	\$1,500,000	\$1,500,000	\$1,500,000	\$0					
CalWIN Business Rules Engine (BRE)	\$0	\$3,500,000	\$3,500,000	\$3,500,000	\$0					
C-IV Royalty Fees	\$29,584	\$370,416	\$400,000	\$400,000	\$0					
Total	\$2,827,424	\$9,576,985	\$12,404,409	\$16,365,442	\$3,961,033					

Modernization Hours are updated each August with 8,500 hours; includes unused hours from prior years.

IDMS estimate of \$1.5M for potential utilization of hours for CalSAWS GA/GR.

BRE estimate of \$3.5M for potential utilization of hours for CalSAWS GA/GR.

Royalty fees includes \$200k shifted from SFY 18/19, updated through September 2019.

CalSAWS IAPDU - DD&I County Support Staff for CalWIN

- The June 2019 CalSAWS IAPDU was submitted on June 3rd to the State for review and approval, followed by submission to federal sponsors on September 3rd.
- The IAPDU is pending official approval as of November 6th but both CMS and FNS have indicated provisional approval!
- The IAPDU included a request for an additional \$17M in County Support Staff funding, which was approved by the State subject to some reporting and tracking conditions.
- This funding is in addition to previously approved funding for manual conversion and retooling of ancillaries.
- The new funding accounts for the following activities:
 - Initial planning and coordination activities to support for the OCM vendor contract
 - Assessing the impacts of contractual changes to existing ancillary systems
 - Assessing the impact to county business processes based on consortium and county decisions regarding the ancillary systems
 - Coordinating communications to county staff, county administrators, HR departments, Board of Supervisors, labor organizations, other county departments and community-based organizations

Total by County and SFY

County Name	SFY 19/20	SFY 20/21	SFY 21/22	SFY 22/23	Total	County Name	SFY 19/20	SFY 20/21	SFY 21/22	SFY 22/23	Total
Alameda	\$467,991	\$623,988	\$1,348,362	\$1,621,403	\$4,061,744	Placer	\$155,997	\$339,004	\$383,063	\$0	\$878,064
Alpine	\$0	\$100,634	\$33,940	\$0	\$134,574	Plumas	\$0	\$111,585	\$43,443	\$0	\$155,028
Amador	\$0	\$116,097	\$47,302	\$0	\$163,399	Riverside	\$0	\$2,002,101	\$1,508,235	\$0	\$3,510,336
Butte	\$0	\$250,327	\$163,629	\$0	\$413,956	Sacramento	\$467,991	\$623,988	\$1,006,163	\$2,610,574	\$4,708,716
Calaveras	\$0	\$122,575	\$52,983	\$0	\$175,558	San Benito	\$0	\$136,590	\$65,094	\$0	\$201,684
Colusa	\$0	\$118,218	\$49,173	\$0	\$167,391	San Bernardino	\$0	\$2,115,096	\$1,606,128	\$0	\$3,721,224
Contra Costa	\$467,991	\$623,988	\$876,751	\$964,252	\$2,932,982	San Diego	\$467,991	\$623,988	\$2,953,147	\$2,162,798	\$6,207,924
Del Norte	\$0	\$121,162	\$51,720	\$0	\$172,882	San Francisco	\$467,991	\$623,988	\$574,967	\$1,159,138	\$2,826,084
El Dorado	\$0	\$173,246	\$96,852	\$0	\$270,098	San Joaquin	\$0	\$817,413	\$563,835	\$0	\$1,381,248
Fresno	\$467,991	\$623,988	\$1,435,852	\$1,775,180	\$4,303,011	San Luis Obispo	\$155,997	\$207,996	\$183,577	\$333,314	\$880,884
Glenn	\$0	\$123,395	\$53,652	\$0	\$177,047	San Mateo	\$311,994	\$415,992	\$769,038	\$384,072	\$1,881,096
Humboldt	\$0	\$204,124	\$123,582	\$0	\$327,706	Santa Barbara	\$311,994	\$415,992	\$951,570	\$212,556	\$1,892,112
Imperial	\$0	\$277,481	\$187,137	\$0	\$464,618	Santa Clara	\$467,991	\$810,219	\$2,417,798	\$154,828	\$3,850,836
Inyo	\$0	\$110,879	\$42,835	\$0	\$153,714	Santa Cruz	\$155,997	\$207,996	\$392,107	\$226,052	\$982,152
Kern	\$0	\$1,191,395	\$805,827	\$0	\$1,997,222	Shasta	\$0	\$209,937	\$128,643	\$0	\$338,580
Kings	\$0	\$208,452	\$127,356	\$0	\$335,808	Sierra	\$0	\$101,376	\$34,584	\$0	\$135,960
Lake	\$0	\$161,544	\$86,700	\$0	\$248,244	Siskiyou	\$0	\$132,894	\$61,902	\$0	\$194,796
Lassen	\$0	\$114,534	\$45,990	\$0	\$160,524	Solano	\$311,994	\$415,992	\$558,708	\$327,990	\$1,614,684
Madera	\$0	\$231,210	\$147,066	\$0	\$378,276	Sonoma	\$311,994	\$415,992	\$424,258	\$451,436	\$1,603,680
Marin	\$0	\$188,664	\$110,220	\$0	\$298,884	Stanislaus	\$0	\$739,002	\$495,870	\$0	\$1,234,872
Mariposa	\$0	\$108,723	\$40,929	\$0	\$149,652	Sutter	\$0	\$179,166	\$101,970	\$0	\$281,136
Mendocino	\$0	\$178,347	\$101,301	\$0	\$279,648	Tehama	\$0	\$151,299	\$77,805	\$0	\$229,104
Merced	\$0	\$540,843	\$324,213	\$0	\$865,056	Trinity	\$0	\$107,934	\$40,290	\$0	\$148,224
Modoc	\$0	\$105,774	\$38,382	\$0	\$144,156	Tulare	\$467,991	\$742,626	\$1,593,827	\$98,356	\$2,902,800
Mono	\$0	\$107,268	\$39,672	\$0	\$146,940	Tuolumne	\$0	\$124,851	\$54,909	\$0	\$179,760
Monterey	\$0	\$641,397	\$411,315	\$0	\$1,052,712	Ventura	\$311,994	\$415,992	\$1,273,878	\$353,412	\$2,355,276
Napa	\$0	\$160,059	\$85,413	\$0	\$245,472	Yolo	\$155,997	\$337,402	\$376,469	\$0	\$869,868
Nevada	\$0	\$146,835	\$73,989	\$0	\$220,824	Yuba	\$0	\$158,601	\$84,111	\$0	\$242,712
Orange	\$467,991	\$623,988	\$3,688,285	\$1,296,128	\$6,076,392	Total	\$6,395,877	\$21,984,147	\$29,415,817	\$14,131,489	\$71,927,330

Manual Conversion Details by County and SFY

County Name	SFY 19/20	SFY 20/21	SFY 21/22	SFY 22/23	Total	County Name	SFY 19/20	SFY 20/21	SFY 21/22	SFY 22/23	Total
Alameda	\$0	\$0	\$683,480	\$1,366,960	\$2,050,440	Placer	\$0	\$50,014	\$250,070	\$0	\$300,084
Alpine	\$0	\$594	\$594	\$0	\$1,188	Plumas	\$0	\$9,372	\$9,372	\$0	\$18,744
Amador	\$0	\$12,906	\$12,906	\$0	\$25,812	Riverside	\$0	\$1,261,302	\$1,261,302	\$0	\$2,522,604
Butte	\$0	\$120,288	\$120,282	\$0	\$240,570	Sacramento	\$0	\$0	\$440,102	\$2,200,510	\$2,640,612
Calaveras	\$0	\$18,186	\$18,186	\$0	\$36,372	San Benito	\$0	\$29,346	\$29,346	\$0	\$58,692
Colusa	\$0	\$14,652	\$14,652	\$0	\$29,304	San Bernardino	\$0	\$1,351,644	\$1,351,644	\$0	\$2,703,288
Contra Costa	\$0	\$0	\$402,584	\$805,168	\$1,207,752	San Diego	\$0	\$0	\$2,004,210	\$2,004,210	\$4,008,420
Del Norte	\$0	\$16,998	\$16,998	\$0	\$33,996	San Francisco	\$0	\$0	\$185,042	\$925,210	\$1,110,252
El Dorado	\$0	\$58,656	\$58,656	\$0	\$117,312	San Joaquin	\$0	\$437,046	\$437,046	\$0	\$874,092
Fresno	\$0	\$0	\$756,836	\$1,513,672	\$2,270,508	San Luis Obispo	\$0	\$0	\$50,434	\$252,170	\$302,604
Glenn	\$0	\$18,780	\$18,780	\$0	\$37,560	San Mateo	\$0	\$0	\$313,830	\$313,830	\$627,660
Humboldt	\$0	\$83,310	\$83,310	\$0	\$166,620	Santa Barbara	\$0	\$0	\$425,112	\$212,556	\$637,668
Imperial	\$0	\$141,966	\$141,966	\$0	\$283,932	Santa Clara	\$0	\$0	\$1,703,108	\$154,828	\$1,857,936
Inyo	\$0	\$8,814	\$8,814	\$0	\$17,628	Santa Cruz	\$0	\$0	\$197,538	\$197,538	\$395,076
Kern	\$0	\$613,044	\$613,044	\$0	\$1,226,088	Shasta	\$0	\$87,996	\$87,996	\$0	\$175,992
Kings	\$0	\$86,808	\$86,808	\$0	\$173,616	Sierra	\$0	\$1,188	\$1,188	\$0	\$2,376
Lake	\$0	\$49,278	\$49,278	\$0	\$98,556	Siskiyou	\$0	\$26,406	\$26,406	\$0	\$52,812
Lassen	\$0	\$11,718	\$11,718	\$0	\$23,436	Solano	\$0	\$0	\$296,310	\$296,310	\$592,620
Madera	\$0	\$104,994	\$104,994	\$0	\$209,988	Sonoma	\$0	\$0	\$194,204	\$388,408	\$582,612
Marin	\$0	\$70,998	\$70,998	\$0	\$141,996	Stanislaus	\$0	\$374,304	\$374,304	\$0	\$748,608
Mariposa	\$0	\$7,032	\$7,032	\$0	\$14,064	Sutter	\$0	\$63,372	\$63,372	\$0	\$126,744
Mendocino	\$0	\$62,778	\$62,778	\$0	\$125,556	Tehama	\$0	\$41,058	\$41,058	\$0	\$82,116
Merced	\$0	\$215,898	\$215,898	\$0	\$431,796	Trinity	\$0	\$6,468	\$6,468	\$0	\$12,936
Modoc	\$0	\$4,686	\$4,686	\$0	\$9,372	Tulare	\$0	\$0	\$1,081,916	\$98,356	\$1,180,272
Mono	\$0	\$5,874	\$5,874	\$0	\$11,748	Tuolumne	\$0	\$19,938	\$19,938	\$0	\$39,876
Monterey	\$0	\$296,274	\$296,274	\$0	\$592,548	Ventura	\$0	\$0	\$706,824	\$353,412	\$1,060,236
Napa	\$0	\$48,090	\$48,090	\$0	\$96,180	Yolo	\$0	\$48,766	\$243,830	\$0	\$292,596
Nevada	\$0	\$37,566	\$37,566	\$0	\$75,132	Yuba	\$0	\$46,938	\$46,890	\$0	\$93,828
Orange	\$0	\$0	\$2,592,256	\$1,296,128	\$3,888,384	Total	\$0	\$5,965,346	\$18,394,198	\$12,379,266	\$36,738,810

Preparation & Planning Details by County and SFY

County	Size	Hourly Rate	FTEs	# Hours	SFY 2019/20 9 Months	SFY 2020/21 12 Months	SFY 2021/22 3 Months	Total
Alameda	Large	\$100	3	173.33	\$467,991	\$623,988	\$155,997	\$1,247,976
Contra Costa	Large	\$100	3	173.33	\$467,991	\$623,988	\$155,997	\$1,247,976
Fresno	Large	\$100	3	173.33	\$467,991	\$623,988	\$155,997	\$1,247,976
Orange	Large	\$100	3	173.33	\$467,991	\$623,988	\$155,997	\$1,247,976
Placer	Small	\$100	1	173.33	\$155,997	\$207,996	\$51,999	\$415,992
Sacramento	Large	\$100	3	173.33	\$467,991	\$623,988	\$155,997	\$1,247,976
San Diego	Large	\$100	3	173.33	\$467,991	\$623,988	\$155,997	\$1,247,976
San Francisco	Large	\$100	3	173.33	\$467,991	\$623,988	\$155,997	\$1,247,976
San Luis Obispo	Small	\$100	1	173.33	\$155,997	\$207,996	\$51,999	\$415,992
San Mateo	Medium	\$100	2	173.33	\$311,994	\$415,992	\$103,998	\$831,984
Santa Barbara	Medium	\$100	2	173.33	\$311,994	\$415,992	\$103,998	\$831,984
Santa Clara	Large	\$100	3	173.33	\$467,991	\$623,988	\$155,997	\$1,247,976
Santa Cruz	Small	\$100	1	173.33	\$155,997	\$207,996	\$51,999	\$415,992
Solano	Medium	\$100	2	173.33	\$311,994	\$415,992	\$103,998	\$831,984
Sonoma	Medium	\$100	2	173.33	\$311,994	\$415,992	\$103,998	\$831,984
Tulare	Large	\$100	3	173.33	\$467,991	\$623,988	\$155,997	\$1,247,976
Ventura	Medium	\$100	2	173.33	\$311,994	\$415,992	\$103,998	\$831,984
Yolo	Small	\$100	1	173.33	\$155,997	\$207,996	\$51,999	\$415,992
Total			41	3,119.94	\$6,395,877	\$8,527,836	\$2,131,959	\$17,055,672

Ancillaries (BI, County Data Extract, Other) by County and SFY

County Name	SFY 19/20	SFY 20/21	SFY 21/22	SFY 22/23	Total	County Name	SFY 19/20	SFY 20/21	SFY 21/22	SFY 22/23	Total
Alameda	\$0	\$0	\$508,885	\$254,443	\$763,328	Placer	\$0	\$80,994	\$80,994	\$0	\$161,988
Alpine	\$0	\$100,040	\$33,346	\$0	\$133,386	Plumas	\$0	\$102,213	\$34,071	\$0	\$136,284
Amador	\$0	\$103,191	\$34,396	\$0	\$137,587	Riverside	\$0	\$740,799	\$246,933	\$0	\$987,732
Butte	\$0	\$130,039	\$43,347	\$0	\$173,386	Sacramento	\$0	\$0	\$410,064	\$410,064	\$820,128
Calaveras	\$0	\$104,389	\$34,797	\$0	\$139,186	San Benito	\$0	\$107,244	\$35,748	\$0	\$142,992
Colusa	\$0	\$103,566	\$34,521	\$0	\$138,087	San Bernardino	\$0	\$763,452	\$254,484	\$0	\$1,017,936
Contra Costa	\$0	\$0	\$318,170	\$159,084	\$477,254	San Diego	\$0	\$0	\$792,940	\$158,588	\$951,528
Del Norte	\$0	\$104,164	\$34,722	\$0	\$138,886	San Francisco	\$0	\$0	\$233,928	\$233,928	\$467,856
El Dorado	\$0	\$114,590	\$38,196	\$0	\$152,786	San Joaquin	\$0	\$380,367	\$126,789	\$0	\$507,156
Fresno	\$0	\$0	\$523,019	\$261,508	\$784,527	San Luis Obispo	\$0	\$0	\$81,144	\$81,144	\$162,288
Glenn	\$0	\$104,615	\$34,872	\$0	\$139,487	San Mateo	\$0	\$0	\$351,210	\$70,242	\$421,452
Humboldt	\$0	\$120,814	\$40,272	\$0	\$161,086	Santa Barbara	\$0	\$0	\$422,460	\$0	\$422,460
Imperial	\$0	\$135,515	\$45,171	\$0	\$180,686	Santa Clara	\$0	\$186,231	\$558,693	\$0	\$744,924
Inyo	\$0	\$102,065	\$34,021	\$0	\$136,086	Santa Cruz	\$0	\$0	\$142,570	\$28,514	\$171,084
Kern	\$0	\$578,351	\$192,783	\$0	\$771,134	Shasta	\$0	\$121,941	\$40,647	\$0	\$162,588
Kings	\$0	\$121,644	\$40,548	\$0	\$162,192	Sierra	\$0	\$100,188	\$33,396	\$0	\$133,584
Lake	\$0	\$112,266	\$37,422	\$0	\$149,688	Siskiyou	\$0	\$106,488	\$35,496	\$0	\$141,984
Lassen	\$0	\$102,816	\$34,272	\$0	\$137,088	Solano	\$0	\$0	\$158,400	\$31,680	\$190,080
Madera	\$0	\$126,216	\$42,072	\$0	\$168,288	Sonoma	\$0	\$0	\$126,056	\$63,028	\$189,084
Marin	\$0	\$117,666	\$39,222	\$0	\$156,888	Stanislaus	\$0	\$364,698	\$121,566	\$0	\$486,264
Mariposa	\$0	\$101,691	\$33,897	\$0	\$135,588	Sutter	\$0	\$115,794	\$38,598	\$0	\$154,392
Mendocino	\$0	\$115,569	\$38,523	\$0	\$154,092	Tehama	\$0	\$110,241	\$36,747	\$0	\$146,988
Merced	\$0	\$324,945	\$108,315	\$0	\$433,260	Trinity	\$0	\$101,466	\$33,822	\$0	\$135,288
Modoc	\$0	\$101,088	\$33,696	\$0	\$134,784	Tulare	\$0	\$118,638	\$355,914	\$0	\$474,552
Mono	\$0	\$101,394	\$33,798	\$0	\$135,192	Tuolumne	\$0	\$104,913	\$34,971	\$0	\$139,884
Monterey	\$0	\$345,123	\$115,041	\$0	\$460,164	Ventura	\$0	\$0	\$463,056	\$0	\$463,056
Napa	\$0	\$111,969	\$37,323	\$0	\$149,292	Yolo	\$0	\$80,640	\$80,640	\$0	\$161,280
Nevada	\$0	\$109,269	\$36,423	\$0	\$145,692	Yuba	\$0	\$111,663	\$37,221	\$0	\$148,884
Orange	\$0	\$0	\$940,032	\$0	\$940,032	Total	\$0	\$7,490,965	\$8,889,660	\$1,752,223	\$18,132,848

9. CalSAWS Stakeholder Management Strategy

a. Strategy for engaging Unions

Presentation / Informational Items

10. Stakeholder Updates

- a. CDSS
- b. DHCS
- c. OSI
- d. CWDA

11. SSA Security Evaluation Questionnaire (SEQ)

- a. CalWIN SSA SEQ Request
- b. Opportunities

SSA Security Evaluation Questionnaire (SEQ)

CalWIN SSA SEQ Request

- Request to establish a secure virtual private cloud environment meeting SSA requirements to be able to store and process CalWIN data in a secure Cloud setting has been submitted to OSI, CDSS & DHCS
- Initial meeting scheduled for November 22, 2019 to discuss request with OSI, CDSS & DHCS.

SSA Security Evaluation Questionnaire (SEQ)

Opportunities

- CalWIN envisions using a secure AWS environment and services to configure and test database management system upgrades or other critical software component upgrades used within the current CalWIN system. This will minimize risk to counties in maintaining and running the CalWIN system on the upgraded versions of software or virtual resources.
- CalWIN also envisions using secure cloud services to pilot and test AWS replication technologies to replicate county information system data from the current CalWIN data center and databases out to the Counties' target servers.
- DXC, as CalWIN's managed services provider, plans to use secure AWS Cloud services and resources to both prepare to migrate to CalSAWS and to efficiently and effectively maintain the existing CalWIN system until all 18 CalWIN Counties are migrated to CalSAWS.
- Approval is needed for the Cloud-based CIS replication pilot project, database and other software version upgrade projects to proceed. Allows DXC to best support CalWIN system operations for all 18 counties until the CalSAWS migration is complete.

12. M&O Application and Operations Update

- a. Operational Issues
- b. CalWIN Release Schedule

Operational Issues

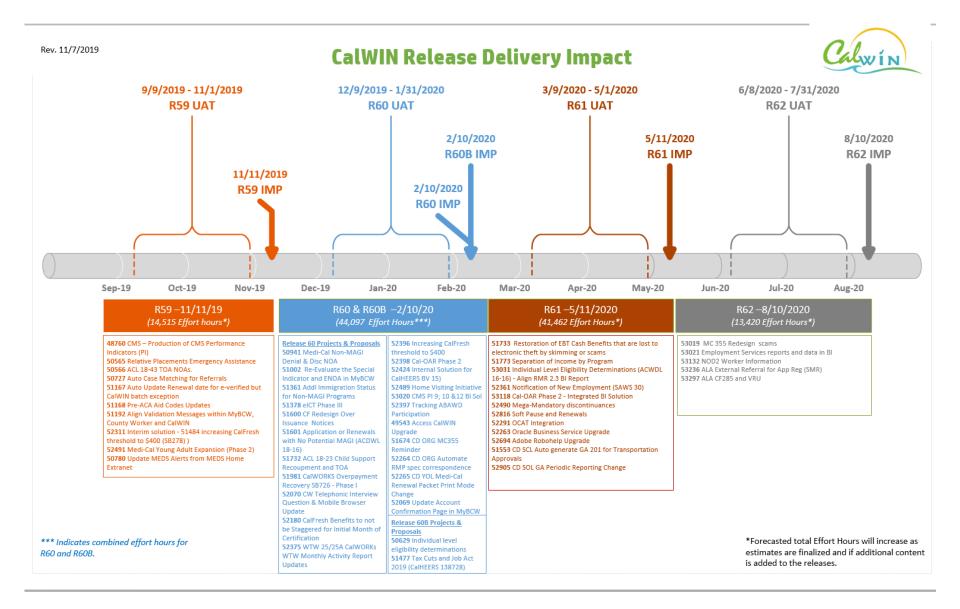
Thank You for Supporting Sonoma County

- Contra Costa
- Sacramento
- San Diego
- Activated a toll-free line
- Initiated Round Robin functionality
- 413 calls re-routed to supporting counties over three days (10/30-11/1)
- Supporting Counties provided dedicated staff to support calls and customer inquires/applications

Operational Issues

- Sonoma Kinkade Fire
- MAGI Auto-Renewals issue
 - December 2019 renewals
 - January 2020 renewals
- Emergency Support items
 - CalFresh Mass replacements power outages
 - + October 2019
 - November 2019
 - Disaster CalFresh
 - November 2019

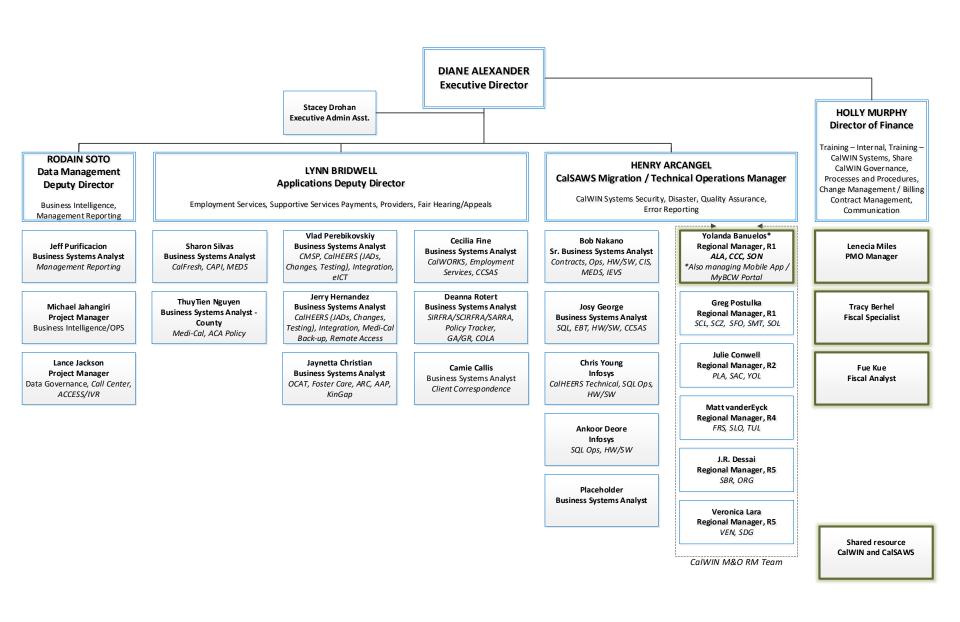
CalWIN Release Schedule



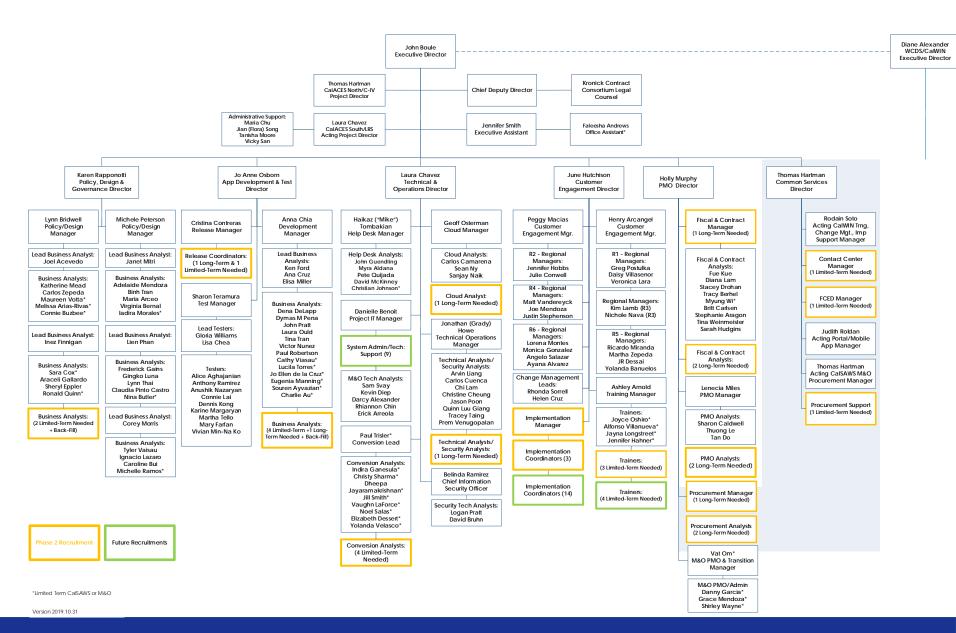
13. CalWIN and CalSAWS Staffing

- a. CalWIN Transition Complete
- b. CalSAWS Recruitment

CalWIN Project Team



CalSAWS Consortium Project Team



CalSAWS Recruitment

CIT 0084-19 Recruitment of CalSAWS Project Staff Closing Friday, Nov. 29, 2019

- Project Management Office (PMO)
 - Fiscal/Contract Manager (1 long-term)
 - Fiscal/Contract Analyst (2 long-term)
 - PMO Analysts (2 long-term)
- Common Services/PMO
 - Procurement Manager (1 long-term)
 - Procurement Analysts (2 long-term)
 - Procurement Analysts (2 limited-term through January 2023)
- Technical & Operations
 - Cloud Analyst (1 long-term)
 - Conversion Analyst (4 limited-term through January 2023)
- Application Development & Test
 - Release Coordinator (1 long-term)
 - Release Coordinator (1 limited-term through January 2023)
- Policy, Design & Application Development
 - Business Analysts (4 limited-term through September 2021 or January 2023 depending on specific assignment)
- Customer Engagement
 - Implementation Manager (1 limited-term through January 2023)
 - Implementation Coordinators (3 limited-term through January 2023)
 - Trainers (3 limited-term through January 2023)

14. Functional Design Sessions Outcomes

- a. Imaging Update
- b. Task Management Update
- c. GA/GR Update
- d. Non-State Forms Update
- e. APIs Update
- f. Functional Design Sessions Roadmap

Updates to Imaging Discussions

September/October 2019 Working Sessions

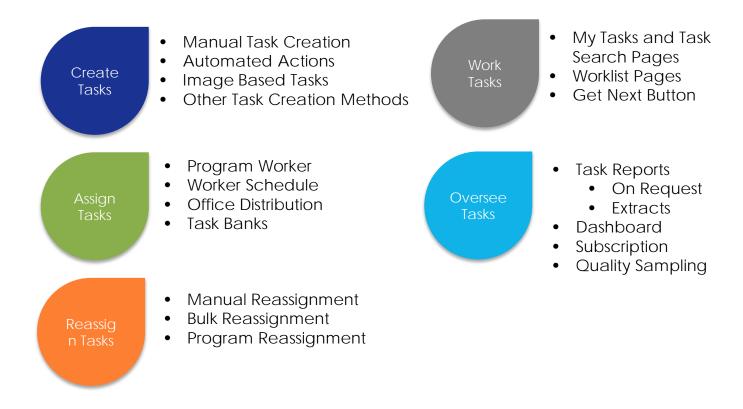
- Round 1 (presented at August JPA)-
 - Compared two options: 1)Hyland to 2) Kofax/Documentum
 - + Discussed 5 year pricing
 - + Risk and Timeline were additional considerations- AWS credentials
 - + Both solutions were deemed to meet requirements from Functional Design
 - Consortium Recommended Hyland
- Round 2 (September/October)- 3 options assessed with Kofax and Documentum no longer combined
 - Hyland
 - Kofax/CloudDocs
 - OpenText (Captiva/Documentum)
- Results:
 - Met with Vendors
 - Vendors improved pricing
 - Vendors improved licensing terms
 - Consortium confirmed all options can meet requirements from Functional Design
- Recommendation going to JPA Board on 11/15/2019

GA/GR

- Existing LA County GR functionality will continue to be unchanged and part of CalSAWS
- Leveraging existing Consortia assets and solutions, where possible
 - Existing CalWIN rules and client correspondence
 - Existing C-IV managed GA program functionality
- Add functionality to support existing 57 Counties GA/GR programs, including data collection, eligibility rules where appropriate, fiscal processing, periodic reporting, and employment services programs
- Consortium analysis of the proposed solution is in progress and includes:
 - Accenture and DXC working together to refine the technical solution for eligibility and correspondence requirements
 - Consortium and partners are reviewing and assessing the proposed technical solution and potential alternate solutions. This includes not only the DD&I scope but ongoing maintenance of the solution

Task Management

Task requirements were updated to reflect business needs as noted by participants



Non-State Forms

- Overarching goal was to develop one set of Non-State Forms for all 58 counties where possible
- Reviewed 246 most frequently generated Non-State Forms across the three SAWS Systems. Forms were mapped across the three systems e.g. New Worker Letter, Appointment Letter

 Agreed to retain 161 forms with the overarching agreement to use a single Non-State Form where similar forms existed across the three

SAWS Systems

Item	WTW	CC	MC	CW/CF	Total
Requires further County Input			1	18	19
Deferred to Future Efforts					
Deferred to IVR				2	2
Deferred to Self Service Portal				3	3
Modify Existing / Create New Forms					
Migrate modified C-IV Form	9	2	1	7	19
Modify LRS Form	3		5	21	29
New CalSAWS Form	6	4	9	19	38
Use State Form	1		2	3	6
Existing CalSAWS System Change Request	4			3	7
Not Needed/Use Existing Form	3	1	6	28	38
Total	26	7	24	104	161

Application Programming Interfaces (APIs)

- Long-Term Goal is to provide access to CalSAWS data via APIs
- Full integration of the APIs will be a phased approach
- Initial Data Access will be provided via APIs for targeted needs and supplemented with the Enhanced Data Reporting (EDR) solution
- EDR is a copy of the production schema that is refreshed on a nightly basis and made available within the CalSAWS cloud infrastructure
- Initial API implementation will focus on near real-time needs for:
 - Lobby Management
 - Appointments
 - Worker Schedule
 - Employment Services
 - Program and Person Information
 - Other needs
- Counties will continue to be provided access to read-only schemas for ad-hoc reporting
- APIs will provide counties access to near real-time data for specific needs as business domain objects or as raw data

CalWIN Ancillary Systems Conversions

- Facilitated functional Design Sessions with each of the CalWIN Counties to discuss core capabilities and conversion needs of the Collections, Fraud, and QA/QC Ancillary Systems
- The Conversion Team is defining a common extract file format for each of the areas (Collections, Fraud, QA/QC and Task Management) to be used by the Counties to format and provide their ancillary system data for automated conversion into CalSAWS
- Collections
 - 2 Ancillary Systems across 12 Counties Opting-In to the CalSAWS capabilities
 - 12 additional CalWIN County Conversion sources for this data
- Fraud
 - 18 Ancillary Systems across 16 Counties Opting-In to the CalSAWS capabilities
 - 18 additional CalWIN County Conversion sources for this data
- QA/QC
 - 13 Ancillary Systems across 10 Counties Opting-In to the CalSAWS capabilities
 - 13 additional CalWIN County Conversion sources for this data

Note: The 18 CalWIN counties Task Management ancillary systems have been added representing an additional 18 sources for this data

Requirements Summary

Functional Design Session	Total
Imaging	42
Task Management	32
Non State Forms	114
GA/GR	28
APIs	37
Ancillary Systems Conversion	50
Total New Requirements*	303

The 303 FDS requirements are in addition to the existing ~600 requirements

15. CalSAWS Procurement Updates

- a. Portal/Mobile RFP Timeline
- b. CalWIN OCM & Training RFP Timeline

CalSAWS Statewide Portal/Mobile Application

Strategy, Scope and Timeline

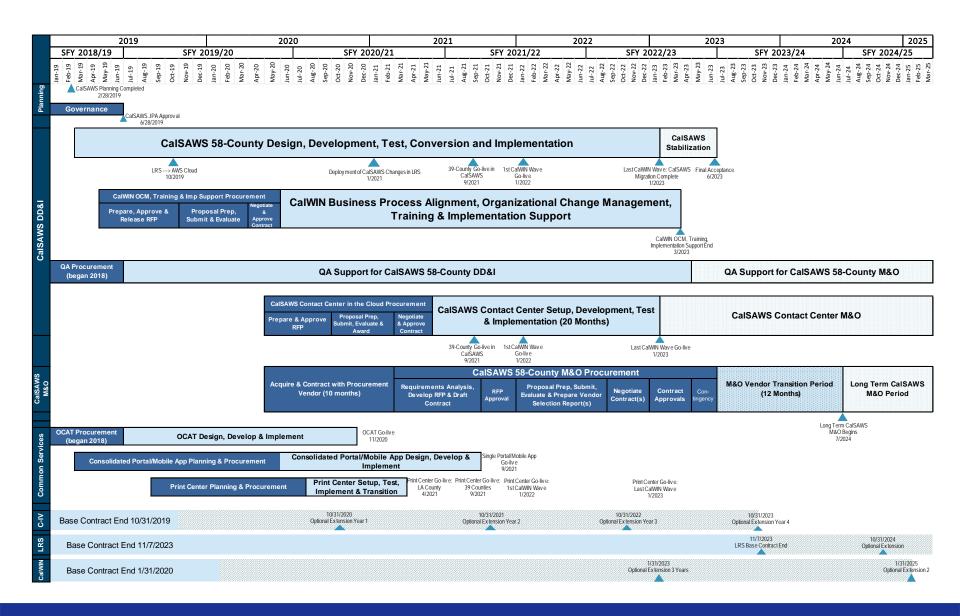
Procurement Event	Date
Final Review by State Sponsors, Counties and Advocate Community	September 25 – October 2, 2019
Final Revisions to RFP Based on State and Stakeholder Feedback	October 3 – 7, 2019
Federal RFP Review and Approval	October 8 – October 31, 2019
Update RFP based on Federal Review	October 31 – November 1, 2019
Release RFP	November 4, 2019
Conduct Bidder's Conference Sacramento County Department of Human Assistance 1825 Bell Street, Suite 200 Room 256 Sacramento, CA	November 20, 2019 10:30am-12:00pm
Contractor Proposal Due Date	January 22, 2020
Evaluate Proposals and Prepare Vendor Selection Report	January 23 – April 22, 2020
Contract Negotiations	April 27 – May 5, 2020
State, Federal and JPA BOD Approval of Agreement	May 7 - August 7, 2020
Start Date of Statewide Portal/Mobile App Vendor	August 10, 2020
Portal/Mobile App Go-Live	September 2021

CalWIN Training, OCM & Implementation Support

Strategy, Scope and Timeline

PROCUREMENT EVENT	DATE
County, Consortium and State RFP Review	September 27 – October 15, 2019
Update RFP Based on Reviews	October 15 – October 20, 2019
Federal RFP Review and Approval	October 20 – December 13, 2019
RFP Release	December 17, 2019
Bidder's Conference	January 7, 2020, 10:30am – 12:00pm
Contractor Proposal Due Date	February 19, 2020
Evaluate Proposals and Prepare Vendor Selection Report	February 20 – May 18, 2020
Consortium Issues Notice of Intent to Award	May 19, 2020
Contract Negotiation Period	May 21 – June 2, 2020
Federal, State and Consortium JPA Board of Directors Approval of Agreement	June 5 – August 28, 2020
Planned Start Date of CalWIN Contractor	August 31, 2020

CalSAWS Roadmap

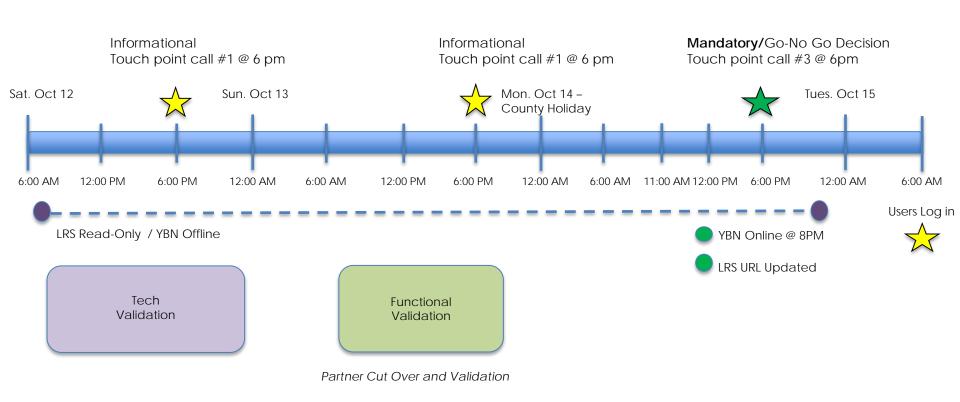


16. CalSAWS LRS to Cloud

- a. Status Update
- b. LRS Release 19.11

Cloud Status Update Cutover -

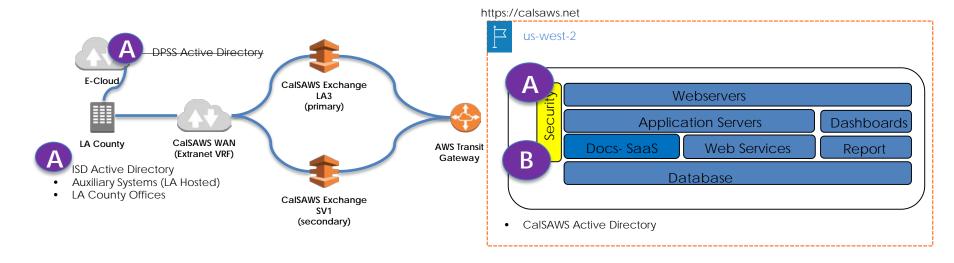
Collaborative effort across multiple external partners to complete the cut over.



Email communications were sent every four hours through out the cut over weekend.

Post-Cutover

Week One



Challenge - Impact

Day 1: Users encountered login errors during morning ramp up and afternoon ramp up

Day 2: Users encounter login errors and experienced performance degradation post morning ramp up

Day 4: Users experienced performance degradation for approximately a two hour period in the morning.

Action Taken

Removed DPSS Active Directory from the rotation and modified settings in security software to handle the load.

Security software services were restarted. Additional tuning was applied in the evening.

Security software services were restarted.

Daily restart scheduled and additional capacity added to security services to support the load.

Lessons

Applying Continuous Improvement



Minimize potential differences between testing processes/transactions and real user behavior



Mitigate potential risks with each release by enhancing test cycles and readiness criteria to minimize disruption to business operations.

Continue hosting County User testing. County Validation test and System Test efforts prove effectiveness of testing.



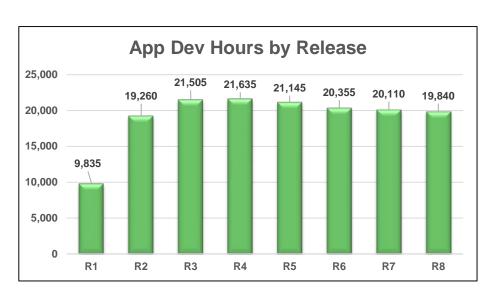
Continue collaboration to maintain high degree of cross communication across stakeholders (business, external partners, service providers (Oracle, AWS))

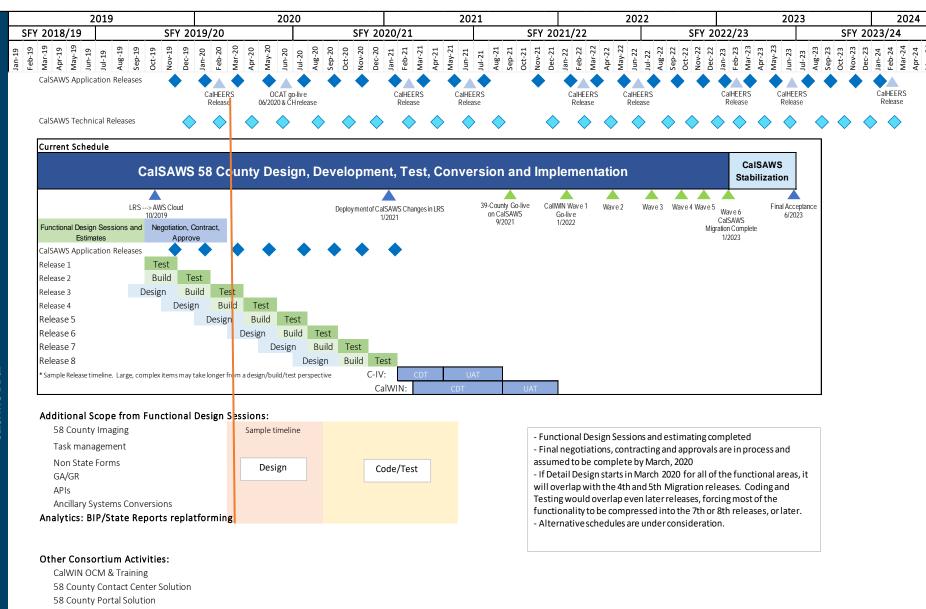
17. CalSAWS DD&I

- a. Release Schedule
- b. Sandbox Environment

CalSAWS DD&I

- Releases DD & I Eight Releases combined with M & O
 - 19.11 (R1) November 25, 2019
 - 20.01 (R2) January 27, 2020
 - 20.03 (R3) March 23
 - 20.05 (R4) May 18
 - 20.07 (R5) July 20
 - 20.09 (R6) September 21
 - 20.11 (R7) November 23
 - 21.01 (R8) January, 2021





Foster Care - CARES Integration

Sandbox Environment

18. Adjourn Meeting