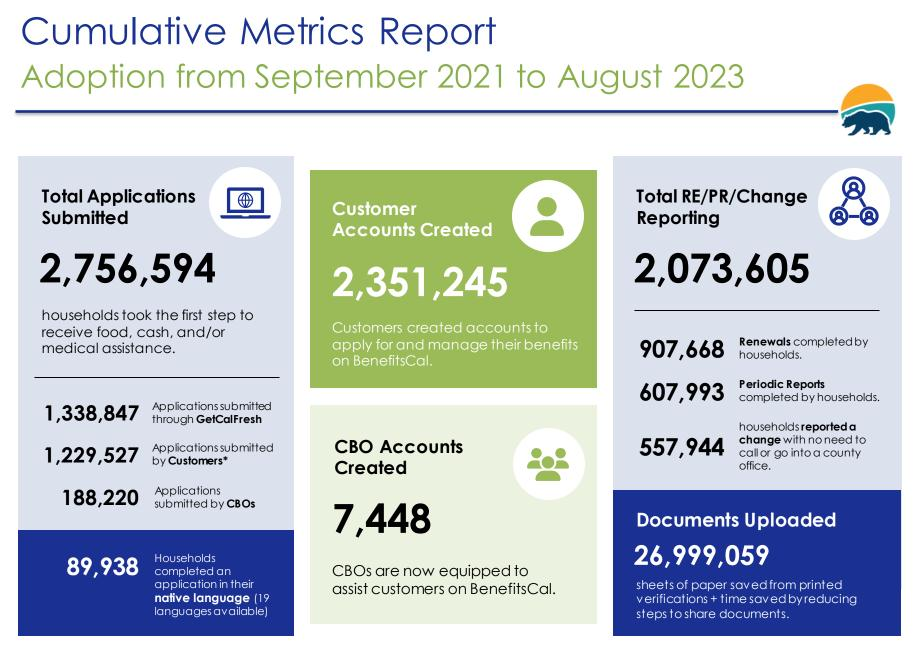
CalSAWS | BenefitsCal Cumulative Metrics Report



September 30, 2023



Applications Submitted

Applications are the first step to receive food, cash, and/or medical assistance.

The following chart is a four-month trend of applications submitted, broken down by customers, CBOs, and GetCalFresh (GCF). In August, **7,709 households completed an application in their native language** (19 languages available).

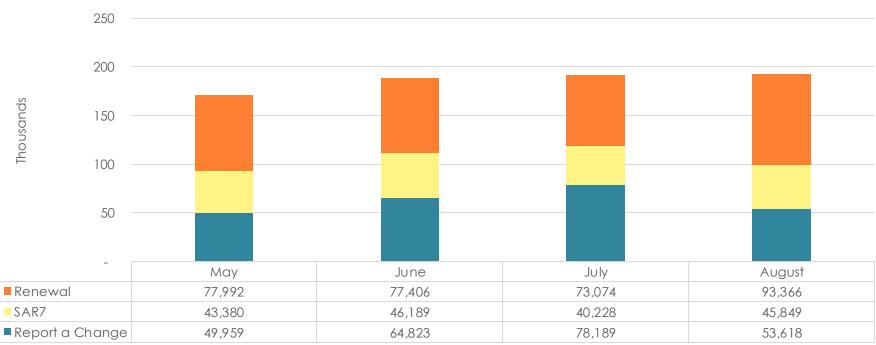


Applications Submitted by Source and by Month

Reports Submitted

Online reports allow customers to manage their benefits with no need to call or go into a county office.

The following chart is a four-month trend of reports submitted per month, and by report type.

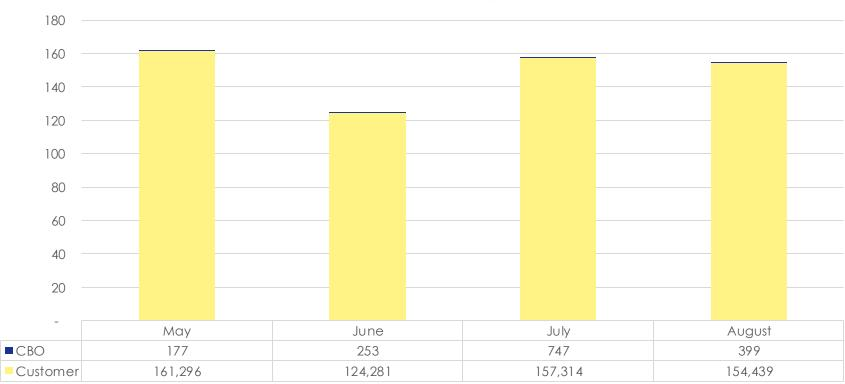


Reports Submitted by Type and by Month

Account Created

Accounts enable customers to apply for and manage their benefits and equip CBOs to assist customers on BenefitsCal.

The following chart is a four-month trend of accounts created per month, by user type.



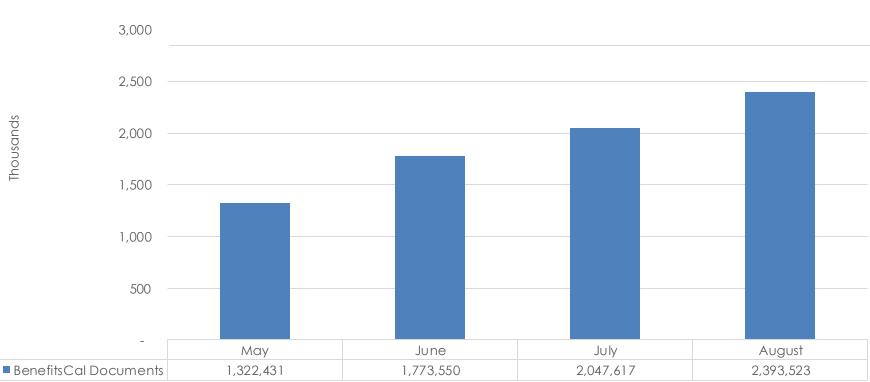
Accounts Created by Month

Thousands

Documents Uploaded

Uploading documents helps to save paper from printed verifications and time by reducing steps to share documents.

The following chart is a four-month trend of BenefitsCal documents uploaded per month.



Documents Uploaded by Month