BenefitsCal Cumulative Metrics Report

December 2024

December 31, 2024



CalSAWS

Cumulative Metrics Report - December 2024



Adoption from September 2021 to November 2024

Total Applications Submitted



6,096,963

households took the first step to receive food, cash, and/or medical assistance.

2,692,250

Applications submitted through **GetCalFresh**.

2,892,549

Applications submitted by **Customers**.*

512,164

Applications submitted by **CBOs**.

* Does not include GetCalFresh.

235,944

Households completed an application in their **native language** (19 languages available).

Customer Accounts Created



5,064,520

Customers created accounts to apply for and manage their benefits on BenefitsCal.

CBO Accounts Created



13,813

CBOs are now equipped to assist customers on BenefitsCal.

Total RE/PR/Change Reporting



4,838,442

2,067,318

Renewals completed by households.

1,386,196

Periodic Reports completed by households.

1,384,928

Households **reported a change** with no need to call or go into a county office.

Documents Uploaded

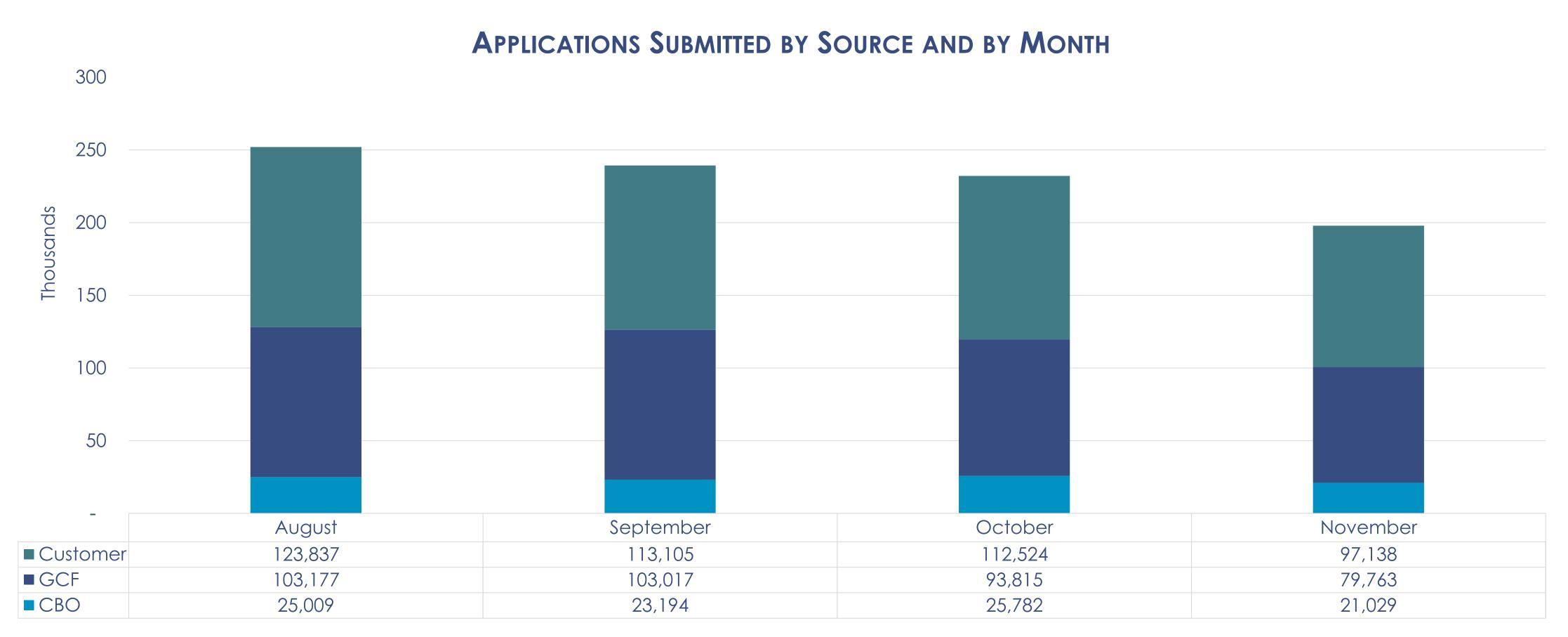
63,798,825

Sheets of paper saved from printed verifications + time saved by reducing steps to share documents.

Applications Submitted


Applications are the first step to receive food, cash, and/or medical assistance.

The following chart is a four-month trend of applications submitted, broken down by customers, CBOs, and GetCalFresh (GCF). In September, 8,165 households completed an application in their native language.



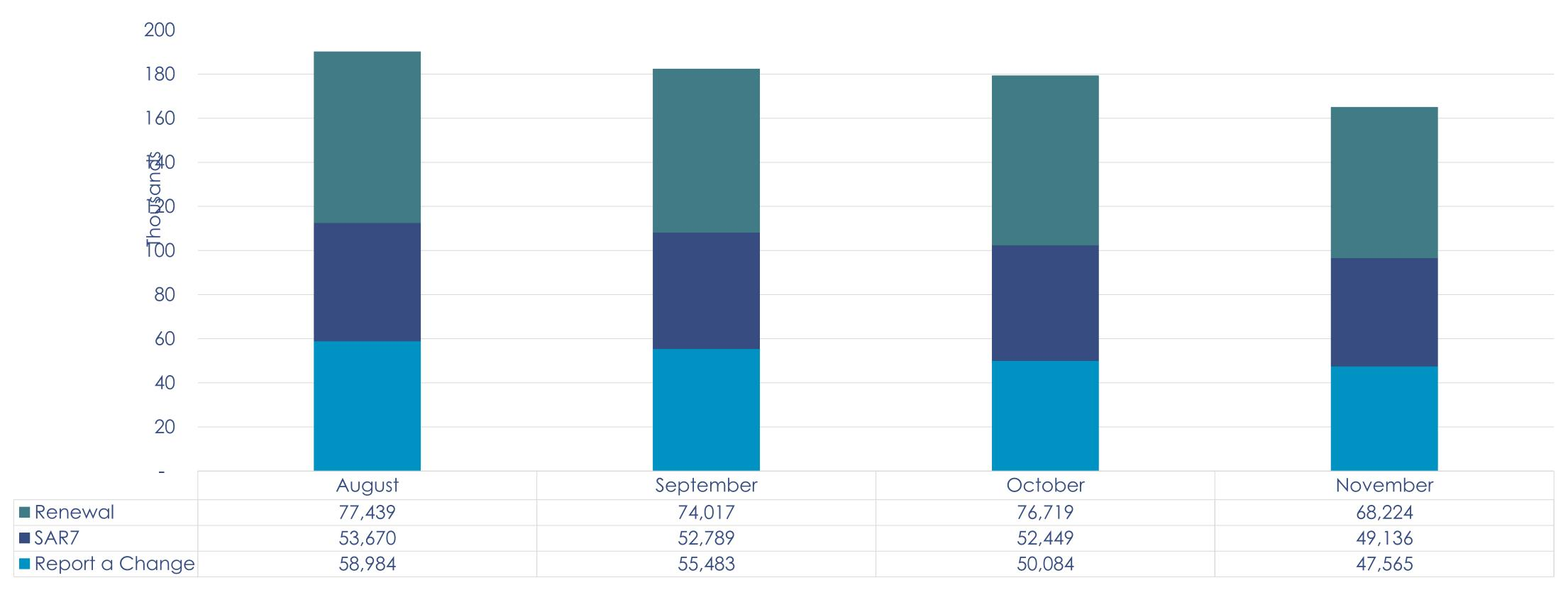
Reports Submitted

Online reports allow customers to manage their benefits with no need to call or go into a county office.



The following chart is a four-month trend of reports submitted, by report type.

REPORTS SUBMITTED BY TYPE AND BY MONTH




CalSAWS | BenefitsCal Cumulative Metrics Report

4

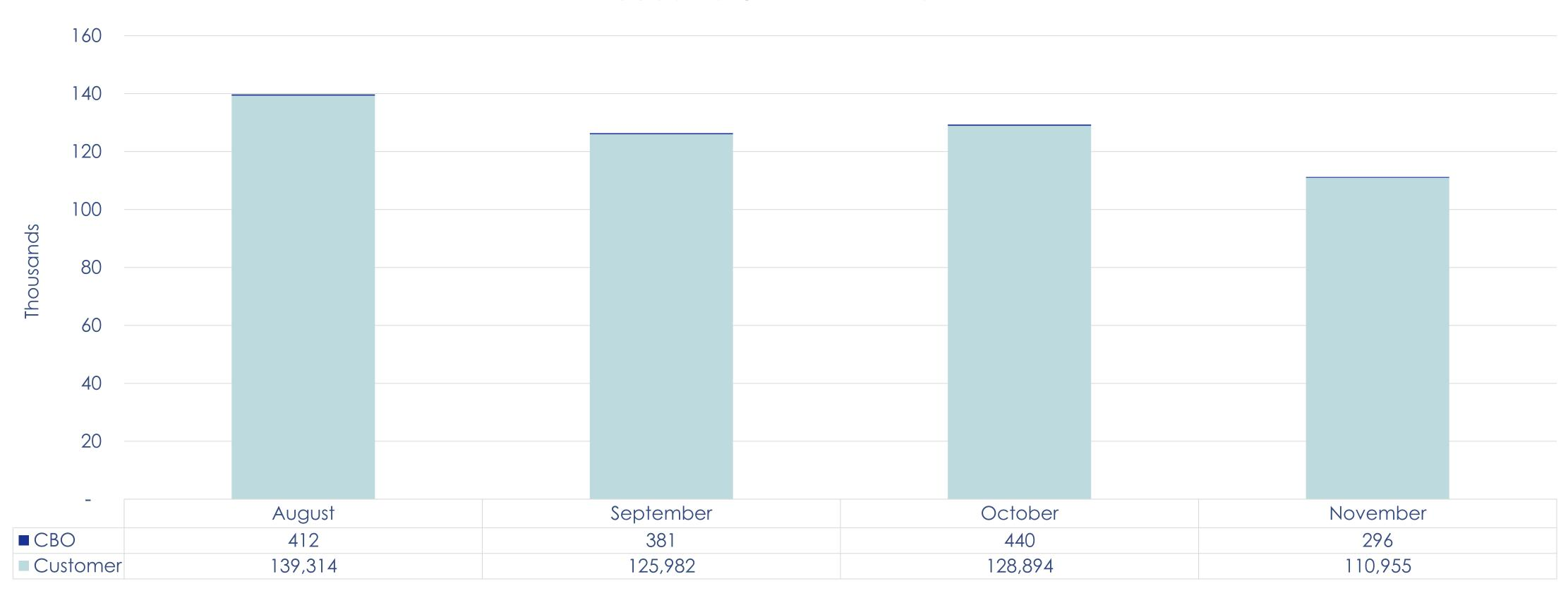
Accounts Created

Accounts enable customers to apply for and manage their benefits and equip CBOs to assist customers on BenefitsCal.




The following chart is a four-month trend of accounts created, by user type.

ACCOUNTS CREATED BY MONTH



Documents/Images Uploaded

Uploading documents helps to save paper from printed verifications and time by reducing steps to share documents.



The following chart is a four-month trend of documents /images uploaded.

